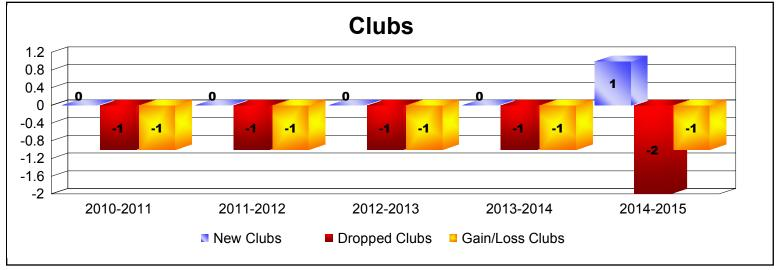
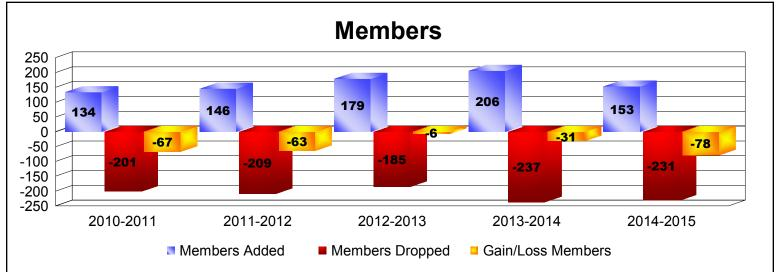
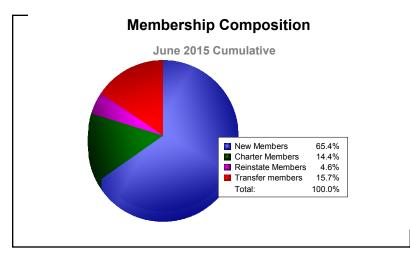
District 19 G

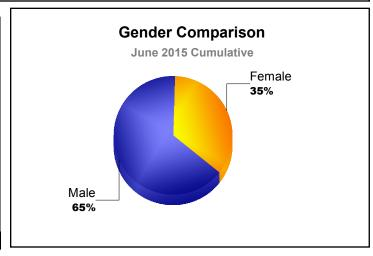
As of June 2015 Cumulative

Year	New Clubs	Dropped Clubs	Gain/ Loss Clubs	New Members	Charter Members	Reinstate Members	Transfer Members	Total Member Added	Total Members Dropped	Gain/ Loss Members
2010-2011	0	-1	-1	123	0	4	7	134	-201	-67
2011-2012	0	-1	-1	129	0	2	15	146	-209	-63
2012-2013	0	-1	-1	162	1	8	8	179	-185	-6
2013-2014	0	-1	-1	147	2	2	55	206	-237	-31
2014-2015	1	-2	-1	100	22	7	24	153	-231	-78
Average	0	-1	-1	132	5	5	22	164	-213	-49









MBR0065 Page 1 of 1 7/23/2015 9:07:41AM